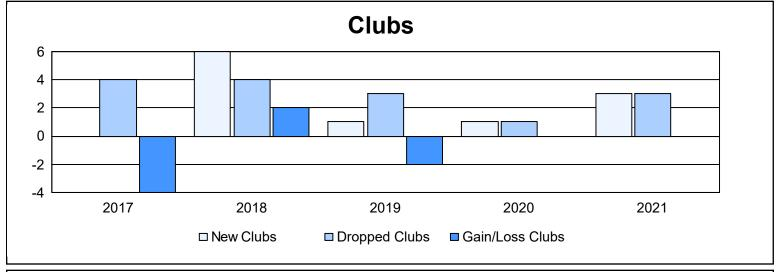
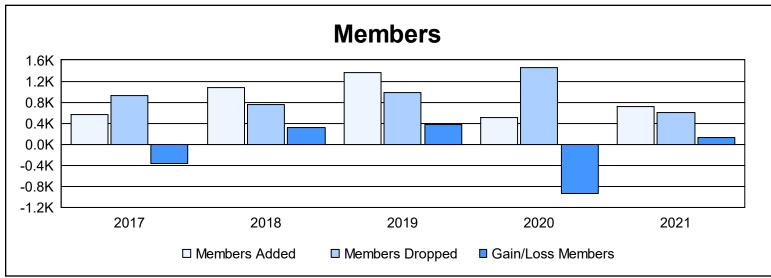
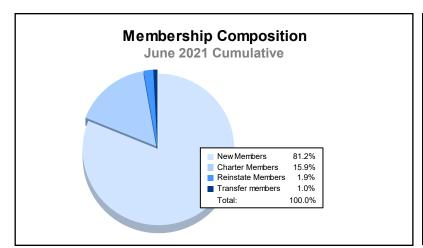
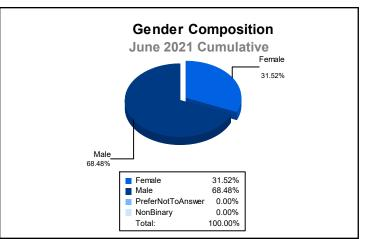
District 355 D As of June 2021 Cumulative

Year	New Clubs	Dropped Clubs	Gain/ Loss Clubs	New Members	Charter Members	Reinstate Members	Transfer Members	Total Member Added	Total Members Dropped	Gain/ Loss Members
2016-2017	0	4	-4	531	5	17	7	560	927	-367
2017-2018	6	4	2	805	242	25	8	1,080	761	319
2018-2019	1	3	-2	1,197	104	50	8	1,359	983	376
2019-2020	1	1	0	441	32	28	7	508	1,453	-945
2020-2021	3	3	0	587	115	14	7	723	600	123
Average	2	3	-1	712	100	27	7	846	945	-99









MBR0065 Page 2 of 2 5/10/2022 2:55:11AM